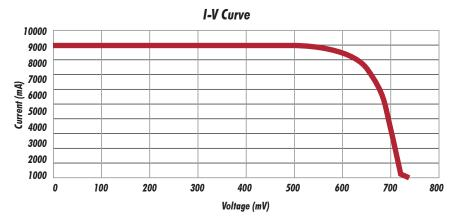
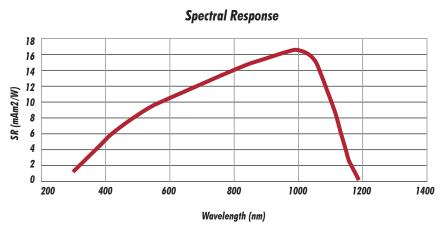


Desert solar cells for high efficiency and exceptional energy harvest!



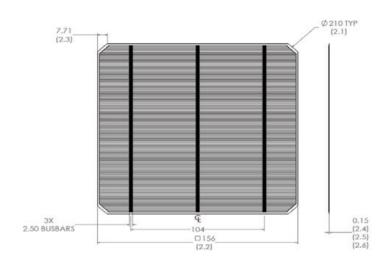


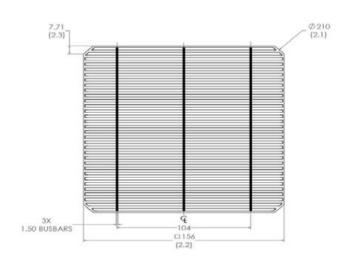


J. v. G. Thoma GmbH Möningerberg 1a D-92342 Freystadt

Phone: +49/9179 - 9460680 Fax: +49/9179 - 90522 Mail: info@jvg-thoma.de Web: www.jvg-thoma.de

Cell dimensions





Electrical performance					
Power code		P1	P2	P3	P4
Efficiency	Eff (%)	19.0	19.5	20.0	20.5
Power	Ppm (W)	4.59	4.71	4.83	4.95
Max. power current	lpm (A)	8.03	8.1	8.18	8.27
Short circuit current	lsc (A)	8.98	8.99	9.01	9.02
Max. power voltage	Vpm (V)	0.580	0.590	0.599	0.608
Open circuit voltage	Voc (V)	0.704	0.709	0.715	0.718
Fill factor	FF (%)	73.8	75.1	76.2	77.7

Temperature coefficients (STC)							
Current	α (lsc)	0.06%/°C					
Voltage	β (Voc)	-0.25%/°C					
Power	γ (Pmax)	-0.24%/°C					

/)	0.580	0.590	0.599	0.608	Solderability	
)	0.704	0.709	0.715	0.718	Peel Strength Minimum	> 1.18N/mm
	73.8	75 1	76.2	77 7	Č	,

Mechanical dataArea24,221.3±100mm2Dimensions156±0.3 mm × 156±0.3 mmWafer thickness180±20μm3 x 1.5mm wide busbar (copper),

Frontside electrode (-) blue anti-refl ecting coating (TCO)

Backside electrode (+) 3 x 2.5mm wide busbar (copper), blue anti-refl ecting coating (TCO)

The result listed above was obtained using a soldering iron at 300-400°C with flux and ribbon. Results may differ due to different flux, ribbons, soldering methods and parameters.